







AIRCRAFT PASSENGERS


LEGACY 650E

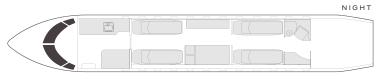
13

CONTINENTAL

RANGE

- Passenger capacity: 13
- Day-time: 6 single seats, conference group with 4 single seats, 1 divan with 3 seats
- Night-time: 4 single beds, 1 double bed
- · Galley incl. microwave, convection oven and fridge
- · Full refreshment center
- · Fully enclosed aft and forward lavatories
- · SAT phones
- 2 LCD monitors / premium sound system
- · Cabin inflight entertainment
- · Blu-ray player
- · WiFi on board
- · iPhone & PC interface





Range	3.800 мм
Maximum cruise speed	460 kt
Baggage	240 ft ³
Cabin H/L/W	6'x 42'49 x 6'88 ft










AIRCRAFT PASSENGERS RANGE

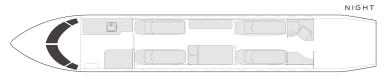
LEGACY 650E

13

CONTINENTAL

- · Passenger capacity: 13
- Day-time: 6 single seats, conference group with 4 single seats, 1 divan with 3 seats
- Night-time: 4 single beds, 1 double bed
- · Galley incl. microwave, convection oven and fridge
- · Full refreshment center
- · Fully enclosed aft and forward lavatories
- · SAT phones
- 2 LCD monitors / premium sound system
- · Cabin inflight entertainment
- · Blu-ray player
- · WiFi on board
- · iPhone & PC interface





Range	3.800 мм
Maximum cruise speed	460 kt
Baggage	240 ft ³
Cabin H/L/W	6'x 42'49" x 6'89 ft



AIRCRAFT PASSENGERS RANGE

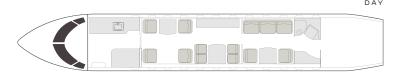
LEGACY 650E

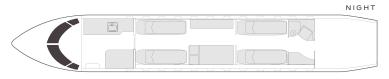
13

CONTINENTAL

• Passenger capacity: 13

- Day-time: 6 single seats, conference group with 4 single seats, 1 divan with 3 seats
- Night-time: 4 single beds, 1 double bed
- · Galley incl. microwave, convection oven and fridge
- · Full refreshment center
- · Fully enclosed aft and forward lavatories
- · SAT phones
- 2 LCD monitors / premium sound system
- · Cabin inflight entertainment
- · Blu-ray player
- · WiFi on board
- · iPhone & PC interface





Range	3.800 мм
Maximum cruise speed	460 kt
Baggage	240 ft ³
Cabin H/L/W	6'x 42'49" x 6'89 ft










AIRCRAFT PASSENGERS RANGE

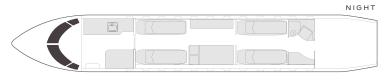
LEGACY 650E

13

CONTINENTAL

- · Passenger capacity: 13
- Day-time: 6 single seats, conference group with 4 single seats, 1 divan with 3 seats
- Night-time: 4 single beds, 1 double bed
- · Galley incl. microwave, convection oven and fridge
- · Full refreshment center
- · Fully enclosed aft and forward lavatories
- · SAT phones
- 2 LCD monitors / premium sound system
- · Cabin inflight entertainment
- · Blu-ray player
- · WiFi on board
- · iPhone & PC interface





Range	3.800 NM
Maximum cruise speed	460 kt
Baggage	240 ft ³
Cabin H/L/W	6'x 42'49" x 6'89 ft









AIRCRAFT

PASSENGERS


RANGE

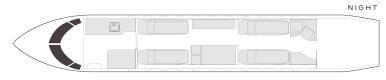
LEGACY 650E

13

CONTINENTAL

- Passenger capacity: 13
- Day-time: 6 single seats, conference group with 4 single seats, 1 divan with 3 seats
- Night-time: 4 single beds, 1 double bed
- · Galley incl. microwave, convection oven and fridge
- · Full refreshment center
- · Fully enclosed aft and forward lavatories
- · SAT phones
- 2 LCD monitors / premium sound system
- · Cabin inflight entertainment
- · Blu-ray player
- · WiFi on board
- · iPhone & PC interface





INTERIOR CONFIGURATIONS MAY DIFFER BY AIRCRAFT TAIL.

Range	3.800 мм
Maximum cruise speed	460 kt
Baggage	240 ft ³
Cabin H/L/W	6'x 42'49" x 6'89 ft









AIRCRAFT

PASSENGERS


RANGE

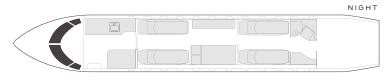
LEGACY 650E

13

CONTINENTAL

- Passenger capacity: 13
- Day-time: 6 single seats, conference group with 4 single seats, 1 divan with 3 seats
- Night-time: 4 single beds, 1 double bed
- · Galley incl. microwave, convection oven and fridge
- · Full refreshment center
- · Fully enclosed aft and forward lavatories
- · SAT phones
- 2 LCD monitors / premium sound system
- · Cabin inflight entertainment
- · Blu-ray player
- · WiFi on board
- · iPhone & PC interface





INTERIOR CONFIGURATIONS MAY DIFFER BY AIRCRAFT TAIL.

Range	3.800 мм
Maximum cruise speed	460 kt
Baggage	240 ft ³
Cabin H/L/W	6'x 42'49" x 6'89 ft










AIRCRAFT PASSENGERS RANGE


LEGACY 650E

13

CONTINENTAL

- · Passenger capacity: 13
- Day-time: 6 single seats, conference group with 4 single seats, 1 divan with 3 seats
- Night-time: 4 single beds, 1 double bed
- · Galley incl. microwave, convection oven and fridge
- · Full refreshment center
- · Fully enclosed aft and forward lavatories
- · SAT phones
- 2 LCD monitors / premium sound system
- · Cabin inflight entertainment
- · Blu-ray player
- · WiFi on board
- · iPhone & PC interface





INTERIOR CONFIGURATIONS MAY DIFFER BY AIRCRAFT TAIL.

Range	3.800 NM
Maximum cruise speed	460 kt
Baggage	240 ft ³
Cabin H/L/W	6'x 42'49" x 6'89 ft









AIRCRAFT PASSENGERS


LEGACY 650E


13

CONTINENTAL

RANGE

- Passenger capacity: 13
- Day-time: 6 single seats, conference group with 4 single seats, 1 divan with 3 seats
- Night-time: 4 single beds, 1 double bed
- · Galley incl. microwave, convection oven and fridge
- · Full refreshment center
- · Fully enclosed aft and forward lavatories
- · SAT phones
- 2 LCD monitors / premium sound system
- · Cabin inflight entertainment
- · Blu-ray player
- · WiFi on board
- · iPhone & PC interface





Range	3.800 мм
Maximum cruise speed	460 kt
Baggage	240 ft ³
Cabin H/L/W	6'x 42'49" x 6'89 ft









AIRCRAFT PASSENGERS RANGE


LEGACY 650E


13

CONTINENTAL

• Passenger capacity: 13

- Day-time: 6 single seats, conference group with 4 single seats, 1 divan with 3 seats
- Night-time: 4 single beds, 1 double bed
- · Galley incl. microwave, convection oven and fridge
- · Full refreshment center
- · Fully enclosed aft and forward lavatories
- · SAT phones
- 2 LCD monitors / premium sound system
- · Cabin inflight entertainment
- · Blu-ray player
- · WiFi on board
- · iPhone & PC interface





INTERIOR CONFIGURATIONS MAY DIFFER BY AIRCRAFT TAIL.

Range	3.800 мм
Maximum cruise speed	460 kt
Baggage	240 ft³
Cabin H/L/W	6'x 42'49" x 6'89 ft